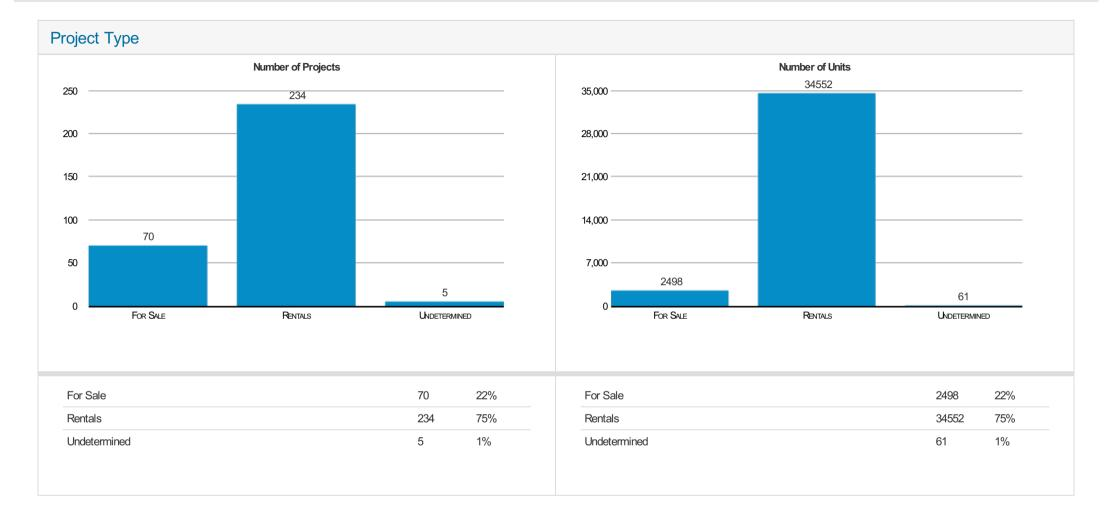
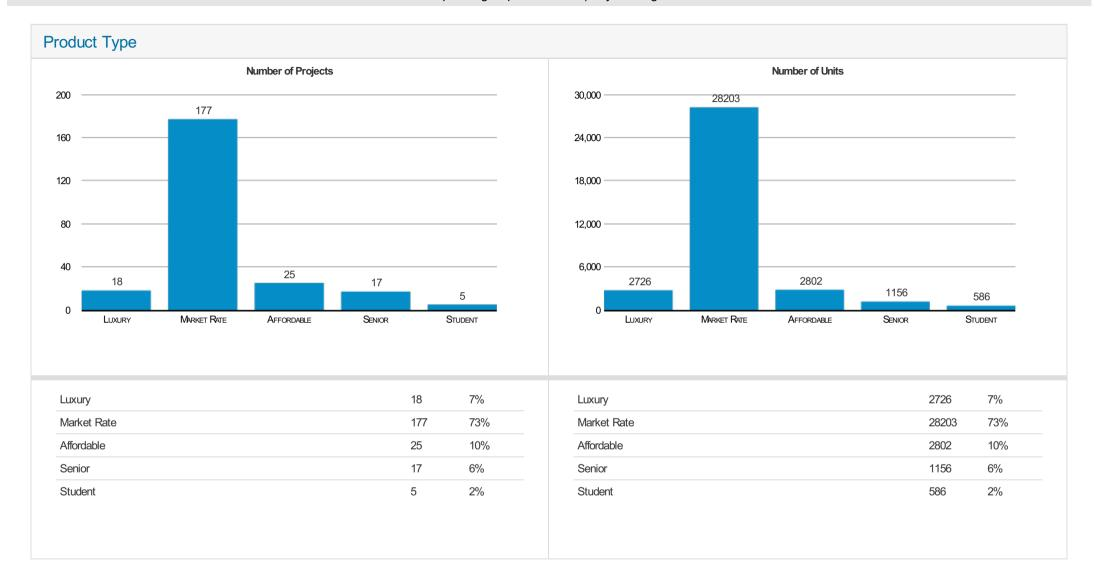


Location Analysis (Percentage is based on projects in planning/construction stages and excludes completed projects)  State							
State	Number of Projects				Number of Units		
L		336	100%	IL		40723	100%
County							
	Number of Projects				Number of Units		
Cook, IL		336	100%	Cook, IL		40723	100%
City							
	Number of Projects				Number of Units		
Chicago, IL		336	100%	Chicago, IL		40723	100%

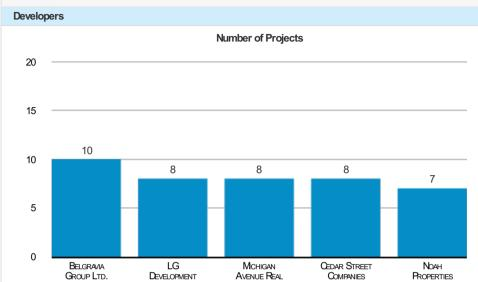




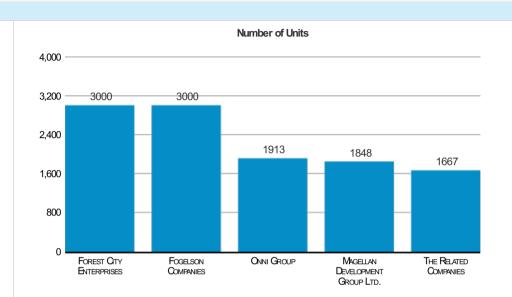


#### Operating Report: State: IL | City: Chicago

Companies (Percentage is based on projects in planning/construction stages and excludes completed projects. Figures include projects where a company shares its respective role with other companies)



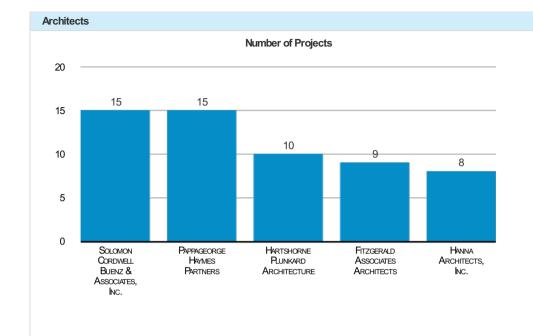
GROUP

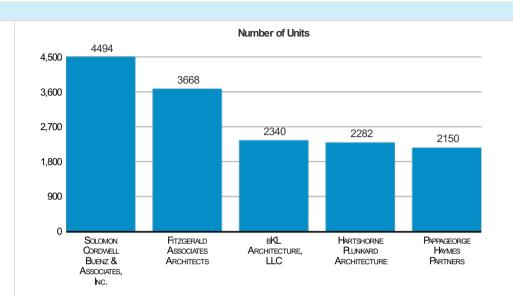


Belgravia Group Ltd.	10	3%
LG Development Group	8	2%
Michigan Avenue Real Estate Group	8	2%
Cedar Street Companies	8	2%
Noah Properties	7	2%
JDL Development Corporation	5	1%

ESTATE GROUP

Forest City Enterprises	3000	5%
Fogelson Companies	3000	5%
Onni Group	1913	3%
Magellan Development Group Ltd.	1848	3%
The Related Companies	1667	3%
Crescent Heights	1440	2%





Solomon Cordwell Buenz & Associates, Inc.	15	8%
Pappageorge Haymes Partners	15	7%
Hartshorne Plunkard Architecture	10	5%
Fitzgerald Associates Architects	9	4%
Hanna Architects, Inc.	8	4%
Antunovich Associates	7	3%

Solomon Cordwell Buenz & Associates, Inc.	4494	12%
Fitzgerald Associates Architects	3668	10%
bKL Architecture, LLC	2340	6%
Hartshorne Plunkard Architecture	2282	6%
Pappageorge Haymes Partners	2150	6%
Studio Gang Architects	1929	5%



Operating Report: State: IL | City: Chicago

Top

© 2000-2015 BuildCentral, Inc. All Rights Reserved. · Privacy · Terms